## Add Book To Bookstore

These instructions will show you how to add your book to our bookstore after you have already published it. Books can be added and removed from the bookstore anytime you need.

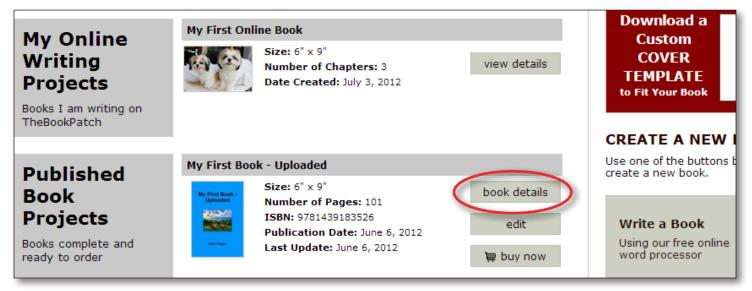
1. Login to TheBookPatch.com by entering your email address and password and clicking the Log In button at the top right.

	Email Address	Password	Log In	Sign Up	
		Forgot your passwore	<u>1?</u>		
	Support: info@thebookpatch.com / 480-773-4447				
Demand Bookstore Help					
ook Publishing Simplified					
	CALCULATION OF THE OWNER	21.12			

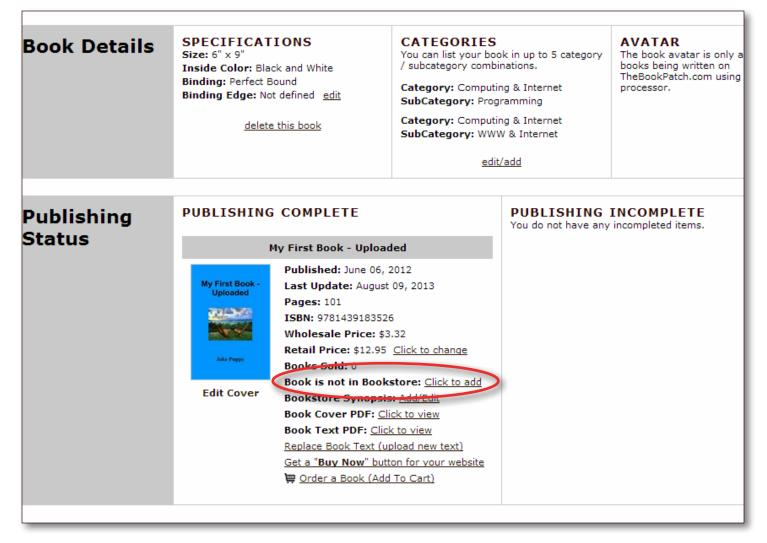
2. Click the Book Dashboard link located below the logo.

	BookPate					Email
My Account	Book Dashboard	rint a Book	Print On Demand	Bookstore	Help	
			Book P	ublishi	ng	Simplifie
-	the second second	the mark the	- All All All All All All All All All Al	the second		The Part of the Party of the Pa

3. In the Published Book Projects section, click the **book details** button.



4. In the Publishing Status section, click the **Click to add** link that is to the right of the Book is not in Bookstore heading.



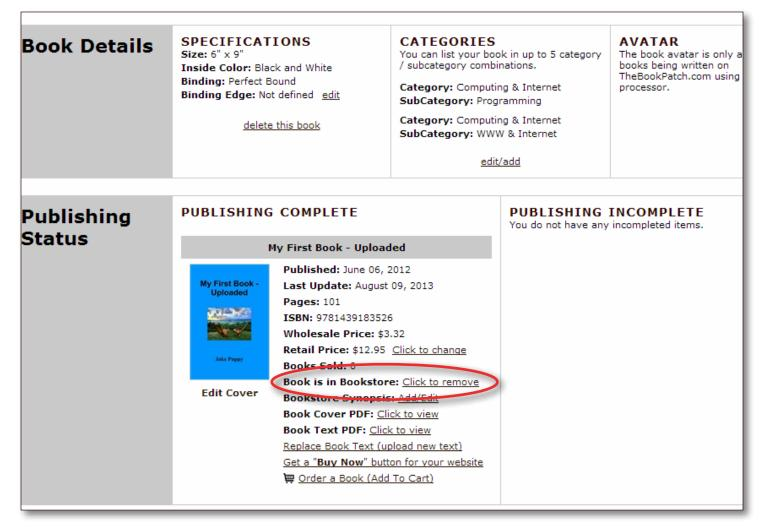
5. Click the Yes button to add your book to the bookstore.



6. If you have not entered a synopsis yet, the system will ask you to enter one. Click the **Save** button when done.

Bookstore Synopsis					
The synopsis is a description of your book that will appear in the bookstore.					
Please Note	e: If you choose to skip this option and not provide a synopsis the blurb from the back of your book will be displayed in the bookstore.				
Synopsis	1000 character(s) left				
	Candel Save				

7. You will be redirected back to your books detail page once the synopsis is saved.



8. You will now see your book's bookstore status as Book is in Bookstore now.